

Hazardous Area Transformer Rectifiers

BAC Corrosion Control Ltd manufacture a wide range of hazardous area rated power supply, control and surge protection equipment including a range of transformer rectifiers which have been independently approved and certified for Zone 1 and 2 classification.

All units manufactured by BAC are accredited by a notifying body and are certified to ATEX, UK Ex or IEC Ex classification standards.

Features

- Approved for zones 1, 2, 21 & 22
- Both manual control and auto potential control
- Bespoke design to meet customer size
- Viewing window for ease of monitoring
- High quality paint finish
- Surge protection
- Audited systems with complete traceability
- Unit Testing

Prior to dispatch all units undergo rigorous testing. All TR units are built and tested to BS EN 60079 Explosive atmospheres and BS EN 61439 Lowvoltage switchgear and control gear assemblies

- Technical Datasheet available upon request
- Flexibility Offered
- Single or multi-channel channel units
- Choice of non-synchronous timer / GPS synchronous timer
- Options for Remote Monitoring and Control
- Phase fail alarm option
- Over temperature alarm option
- Digital meters









ATEX / UKEX Marking



IECEx Marking

Ex db eb ob II# T* Gb Ex tb III## T**°C Db

Tamb: up to -40°C to +60°C

 T^* / $T^{**\circ}C$ – All temperature classes are available to suit customer requirements.

These include:

* Gas: T6 / T5 / T4 / T3 / T2 / T1

** Dust: T450°C / T300°C / T200°C / T135°C / T100°C / T85°C







Remote Monitoring and Control System

The RMCS is factory set up and tested to ensure the system is ready to go. The only on site configuration required is related to the communications networks.

The RMCS is configured specifically to the project requirements including but not limited to:

- Project/Site Name
- Number of DC outputs
- DC output ratings
- Number of Reference electrodes
- Project specific naming of DC outputs and reference electrodes
- DC output logging and switching schedules

The RMCS software is licensed to the system with no on going costs..

The RMCS system can be accessed and operated from the following:

- RMCS PC, Using web browser interface
- Local PC, A PC on the same LAN network using a web browser
- Remote PC via the internet and remote desktop software e.g. Team Viewer or web browser.







Hazardous Area Build Specifications

Transformer Rectifier units designed for plinth mounting and consisting of:

- Ex o oil tank with channels at base, housing all power components including transformer, rectifier and DC choke. All cabinet terminations in Ex e air space above the oil.
- Ex d control cabinet mounted to front of tank housing all control & monitoring circuitry including HMI
- Ex d DC cabinet mounted to rear of tank, housing HSF fuses, DC MCB, terminals, smoothing & switching circuitry (Optional)
- Add Ex d/e AC isolator mounted to right side of control
- Sunshade (Optional)
- All interconnections via Ex rated glands & conduits

Local Metering and Controls via HMI Panel with Push **Buttons, complete in service control and monitoring of:**

The HMI has an OLED screen and 5-way keypad. To enable operation in hazardous area without opening the control external to mimic the 5 way keypad.

Monitoring:

DC voltage and current Control Mode

Up to 8x References

Control mode

AC ripple

Oil and cabinet Temperature

Oil Level

Control:

Control set point and limits

Alarms

DC Timer (GPS Optional)

Datalogging

Instant off

Controls integrated into the HMI include optional DC Timer Interrupter with or without GPS time

Hazardous Area Build Specifications





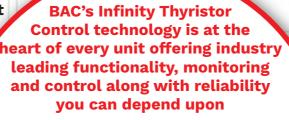


Surge Protection and Safety comes as standard with all units. AC Isolator Cabinet with Exd Rated Isolator

Switch available as an option.



All Transformer Rectifier units are designed, manufactured and tested at our UK works located in Telford. Witness FAT testing is available and we work hand in hand with Our customers every step of the way to ensure complete product satisfaction.



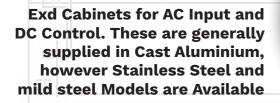



Transformer rectifier can be manufactured from the following materials:

- Mild Carbon Steel
- 316L Stainless Steel
- Aluminium

Completed with a natural or painted finish to suit our clients specification and in line with standards and product certification.









Fully certified GPS interrupters (inc GPS antenna) are available for synchronous switching of units during surveys and periodic system monitoring



Hazardous Area Guide for ATEX & IECEX

(zones/groups)

BAC can guide you through the classification process to ensure you meet specification and produce the correct certification to meet the project requirements. A brief summation of the different classification categories are detailed below for your reference.

Typical equipment marking for gas atmospheres

CE	2503	(£x)	II 2G	Ex d	IIB	T4	Gb
European Union compliance mark	I.D. Number of Notified Body responsible for surveillance	ATEX Symbol	Equipment Marker (ATEX Only)	Type of Protection	Gas Group	Temperature Class	Equipment Protection Level (EPL)

2014/34/EU ATEX Directive Marking

EN/IEC 60079-0 General Requirements Marking

Typical equipment marking for dust atmospheres



2014/34/EU ATEX Directive Marking

EN/IEC 60079-0 General Requirements Marking

Gas Zones

Gas Zones	Definition	ATEX Category	EPL	Required Protection
Methane	Mines with methane and dust. Equipment remains energised in explosive atmosphere	M1	Ма	Two Faults
Methane	Mines with methane and dust. Equipment is deenergised in explosive atmosphere	M2	Mb	Severe Normal Operation
Zone 0	Explosive atmosphere present continuously or for long periods, frequently	1G	Ga	Two Faults
Zone 1	Explosive atmosphere is likely to occur under normal conditions, occasionally	2G	Gb	One Fault
Zone 2	Explosive atmosphere is unlikely to occur under normal conditions, short periods	3G	Gc	Normal Operation

Dust Zones

Dust Zones		ATEX Category	EPL	Required Protection
Zone 20	Explosive atmosphere present continuously or for long periods, frequently	1D	Da	Two Faults
Zone 21	Explosive atmosphere is likely to occur under normal conditions, occasionally	2D	Db	One Fault
Zone 22	Explosive atmosphere is unlikely to occur under normal conditions, short periods	3D	Dc	Normal Operation

Temperature Class (T Class)

Tempera- ture Class	Highest temperature achieved
(T Class)	under the most adverse equipment rating and heating conditions. (Flashpoint temperature of some gases)
T1: 450°C	Ammonia (630°C), Hydrogen (560°C), Methane (537°C), Propane (470°C)
T2: 300°C	Ethylene (425°C), Butane (372°C), Acetylene (305°C)
T3: 200°C	Cyclohexane (259°C), Kerosene (210°C)
T4: 135°C	Di-ethyl Ether (160°C)
T5: 100°C	-
T6: 85°C	Carbon Disulphate (95°C)

Dust Groups

Dust Groups	Dusts are classified by the types of material that make up the dust
IIIA	Combustible Fibres and Flyings
IIIB	Group IIIA dusts plus, Non-Conductive Dusts
IIIC	Group IIIA and IIIB dusts plus, Conductive Dusts

Protection Concept - Electrical

Type of Protection	Reference	
Gas – Flameproof enclosures "d"	IEC 60079-1:	
Gas and dust - Pressurised enclosure "p"	IEC 60079-2:	
Gas - Powder filling "q"	IEC 60079-5:	
Gas - Liquid immersion "o"	IEC 60079-6:	
Gas – Increased safety "e"	IEC 60079-7:	
Gas and dust - Intrinsic safety "i"	IEC 60079-11:	
Gas and dust – Pressurised room "p" & ventilated room "v"	IEC 60079-13:	
Gas - Type of protection "n"	IEC 60079-15:	
Gas and dust - Encapsulation "m"	IEC 60079-18:	
Gas and dust - Intrinsically safe electrical systems	IEC 60079-25:	
Gas – Equipment with equipment protection level (EPL) Ga	IEC 60079-26:	
Gas and dust – Optical radiation	IEC 60079-28:	
Gas detectors	IEC 60079-29:	
Gas and dust - Electrical resistance trace heating	IEC 60079-30-1:	
Dust – Protection by enclosure "t"	IEC 60079-31:	
Gas and dust - Special protection "s"	IEC 60079-33:	
Caplights for use in mines susceptible to firedamp	IEC 60079-35-1:	
Gas – Intrinsically safe systems with spark limitation	IEC TS 60079-39:	
Gas – Requirements for process sealing	IEC TS 60079-40:	
Gas and dust - Non electrical equipment	ISO 80079-36:	

Gas Groups

Gas Groups	Gases are classified accorinding to the ignit- ability of the gas / air mixture as defined in EN/IEC 60079-20-1
IIA	Acetic Acid, Acetone, Ammonia, Butane, Cyclohexane, Propane, Gasoline (petrol), Methane (natural gas, non-mining), Toluene, Xylene. Methanol (methyl alcohol), Propane 2-ol (iso-propyl alcohol)
IIB	Group IIA gases plus, Di-ethyl ether, Ethylene, Ethanol Methyl ethyl ketone (MEK), Propane-1-ol (n-propyl alcohol)
IIC	Group IIA and IIB gases plus, Acetylene, Hydrogen

Ambient Temperature Range (Tamb)

27 to 1011 portutare range to 11011 to 0 to 100 0	Iamb = B	BAC Temperature range is from - 40°C to +60°C
---	----------	---

Zones of Use Explosive Atmospheres

Suitable for Zone 0, 1 & 2

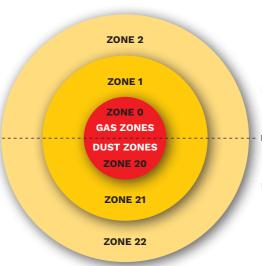
ATEX Group & Category: II 1G IECEx Equipment Protection Level: Ga

Suitable for Zone 1 & 2

ATEX Group & Category: II 2G IECEx Equipment Protection Level: Gb

Suitable for Zone 2 only

ATEX Group & Category: II 3G IECEx Equipment Protection Level: Gc



Suitable for Zone 20, 21 & 22:

ATEX Group & Category: II 1D IECEx Equipment Protection Level: Da

Suitable for Zone 21 & 22:

ATEX Group & Category: II 2D - IECEx Equipment Protection Level: Db

Suitable for Zone 22 only:

ATEX Group & Category: II 3D IECEx Equipment Protection Level: Dc

Hazardous Area Products

BAC also manufacture a complete range of Hazardous Area Rated Junction Boxes and Solid State Surge Divertors to ensure that any Zone rated requirements can be met in full and without compromise.



Exd Junction Boxes for Zone 1 & 2 Hazardous Areas



Zone 1 & 2 Hazardous Area EDD Devices



Terminal Boxes for Zone 2 Hazardous Areas













